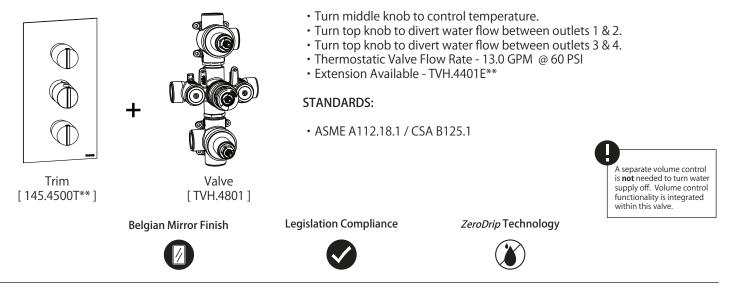




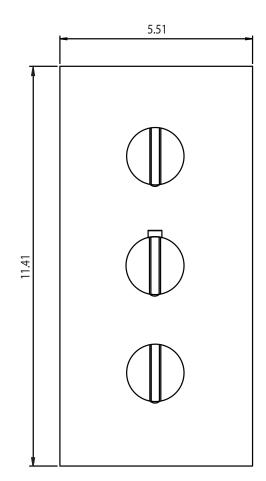
UPC

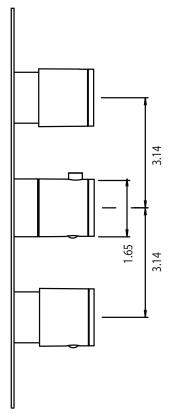
145.4801 | Four Output 3/4" Thermostatic Valve & Trim





Technical Diagram









Universal Fixtures [™]

TVH.4801 | Four Output 3/4" Thermostatic Valve

OUTPUT OPERATION

TOP HANDLE

Total 3 Positions as defined below, with **only** 1 port active at one time.

- Position 0 Off No Water Flow
- Position 1 Output 1 Activated
- Position 2 Output 2 Activated

BOTTOM HANDLE

Total 3 Positions as defined below, with **only** 1 port active at one time.

- Position 0 Off No Water Flow
- Position 1 Output 3 Activated
- Position 2 Output 4 Activated

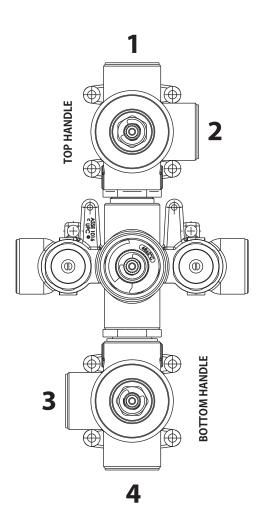
PORT OPERATION

Ports that can be operated simultaneously:

- Output 1 & 3 can be operated simultaneously
- Output 1 & 4 can be operated simultaneously
- Output 2 & 3 can be operated simultaneously
- Output 2 & 4 can be operated simultaneously

Ports that cannot be operated simultaneously:

- Output 1 & 2 cannot be operated simultaneously
- Output 3 & 4 cannot be operated simultaneously



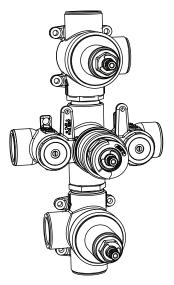




Universal Fixtures[™]

TVH.4801 | Four Output 3/4" Thermostatic Valve





SPECIFICATIONS:

- Turn middle knob to control temperature.
- Turn top knob to divert water flow between outlets 1 & 2.
- Turn top knob to divert water flow between outlets 3 & 4.
- Thermostatic Valve Flow Rate 13.0 GPM @ 60 PSI
- Extension Available TVH.4401E**

STANDARDS:

• ASME A112.18.1 / CSA B125.1



- WARRANTY:
- Limited lifetime warranty to the original consumer purchaser against finish and workmanship

Legislation Compliance





Technical Diagram

